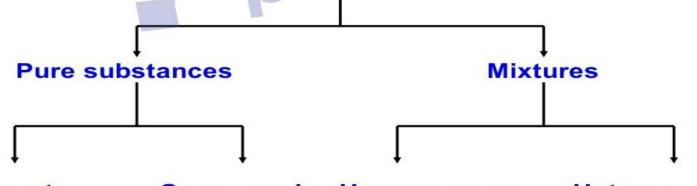
IS MATTER AROUND US PURE CHAPTER-2 CLASS - IX SUBJECT - SCIENCE (CHEMISTRY)

-) On the basis of the physical state, matter is classified into three main types. They are solids, liquids and gases.
-) On the basis of chemical composition matter is classified into two main types. They are pure substances and mixtures.
- Pure substances are of two types. The are elements and compounds. Mixtures are of two types. They are homogeneous mixtures and Matterelement

heterogeneous mixtures.



Compounds Homogeneous Elements Heterogeneous

2) Pure substances and mixtures :-

i) <u>Pure substance</u> :- is a substance which consists of a single type of substance (element or compound).

Eg:- iron, copper, hydrogen, oxygen, water, sugar, common salt etc. ii) <u>Mixture</u> :- is a substance which consists of two or more pure substances. Eg:- sea water, minerals, soil, air, sand and salt, sugar in water, salt in water etc.

Differences between pure substances and mixtures :-		
SI.No.	Pure substance	Mixture
1	Pure substance consists of a single type of substance	Mixture consists of two or more pure substances.
2	Pure substance cannot be separated into other substances by physical methods.	Mixture can be separated into its components by physical methods.
3	Pure substance has its own definite properties.	Mixture shows the properties of its components.

Pure substances can be divided into two types a) Elements b) Compounds

Element

It is a substance which is made up of only one kind of atom Eg: Gold, silver, calcium, Hydrogen Element is a basic form of matter which cannot be broken down into simpler substances by chemical reaction

3) Types of mixtures :-

Mixtures are of two types. They are homogeneous mixture and heterogeneous mixture.

- i) <u>Homogeneous mixture :-</u> is a mixture which has a uniform composition.
- The particles of the mixture are not visible by the naked eye.
- The particles cannot be separated by filtration.
- The mixture is stable (the particles do not settle down).
- The path of a beam of light is not visible in the mixture.
 - Eg :- mixture of sugar in water, mixture of salt in water, mixture of copper sulphate in water etc.
- ii) <u>Heterogeneous mixture :-</u> is a mixture which has a non uniform composition.
- The particles are visible by the naked eye.
- The particles can be separated by filtration.
- The mixture is unstable (the particles settle down).
- The path of a beam of light is visible in the mixture.

Eg :- mixture of salt and sand, mixture of sulphur and iron filings, mixture of oil and water etc.



4) True solution :-

A true solution is a homogeneous mixture of two or more substances.

A solution has a solvent and solute as its components. The component in the larger amount is the solvent and the component in the lesser amount is the solute.

Eg :- solution of salt in water, solution of sugar in water, iodine in water (tincture iodine), soda water etc.

Properties of true solutions :-

- i) True solution is a homogeneous mixture.
- ii) The particles are cannot be seen by the naked eye.
- iii) The solute particles cannot be separated by filtration.
- iv) The solute particles do not settle down and the solution is stable.
- v) The particles do not scatter a beam of light passing through it and the path of light is not visible in the solution.



5) Colloidal solution :-

A colloidal solution is a heterogeneous mixture of two or more substances.

Eg :- mixture of starch in water, mixture of egg albumin in water, milk, air containing dust and smoke etc.

Properties of colloidal solution :-

- i) Colloidal solution is a heterogeneous mixture.
- ii) The particles cannot be seen by the naked eye.
- iii) The solute particles cannot be separated by filtration.
- iv) The solute particles do not settle down and the solution is stable.
- v) The particles scatter a beam of light passing through it and the path of light is visible in the solution.

SUSPENSION

A suspension is a heterogeneous mixture in which solute particles do not dissolve but remain suspended throughout the bulk of the medium. Properties of a suspension

- 1. It is a heterogeneous mixture
- 2. The particles of suspension can be seen by the naked eye.
- 3. The particles of suspension scatter a beam of light passing through it.
- 4. The solute particles settle down when a suspension is left undisturbed. So it is unstable

SUSPENSION

Solute particles can be separated by filtration.



Solute particles scatter light and the path of light is visible.






Solute particles settle down

and the solution is unstable.









given amount of the solvent or solution.

Or

Amount of solute

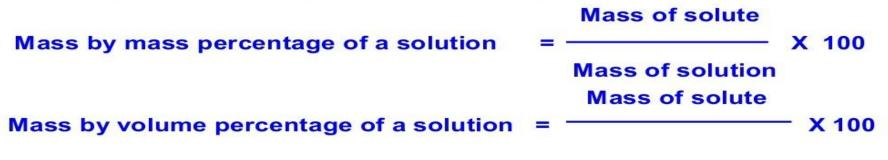
Concentration of a solution =

Amount of solvent

Amount of solute

Amount of solution

The concentration of a solution can be expressed as mass by mass percentage or as mass by volume percentage.



Volume of solution

Remove Watermark Now

10) Separating the components of a mixture :-

The components of a heterogeneous mixture can be separated by simple methods like hand picking, sieving, filtration etc.

Sometimes special techniques are used to separate the components of mixtures like :-

ndfelement

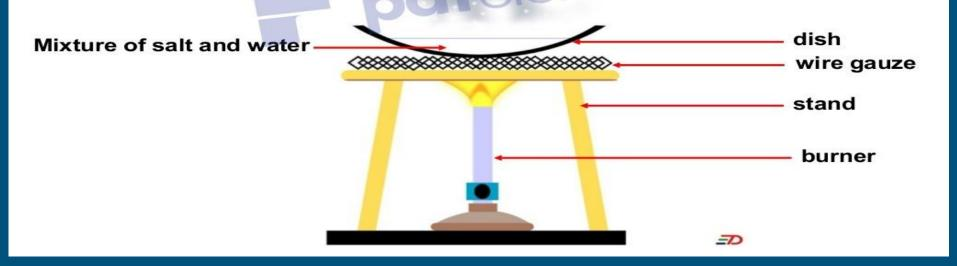
- i) Evaporation
- ii) Centrifugation
- iii) Decantation (Using separating funnel)
- iv) Sublimation
- v) Centrifugation
- vi) Chromatography
- vii) Distillation and fractional distillation

Remove Watermark Now

i) Evaporation :-

This method is used for separating a volatile component (solvent) from a non volatile component (solute) by heating the mixture.

Eg :- Ink is a mixture of a dye and water. If some ink is heated in a dish, the water evaporates and the dye is left in the dish. Similarly we can separate a mixture of salt and water or sugar and water by evaporation.





ii) <u>Centrifugation :-</u>

The method of separating denser particles and lighter particles from a mixture by using a centrifuging machine is called centrifugation.

Eg :- If we take some milk in a centrifuging machine and spin it rapidly, the cream separates from the milk because cream is less dense than milk.

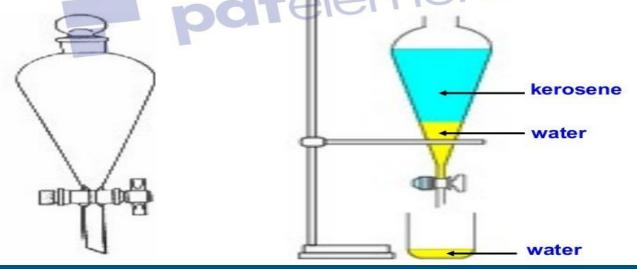


iii) Decantation using separating funnel :-

This method is used for separating a mixture of immiscible liquids. Liquids separate into different layers depending on their densities.

Eg :- If we take a mixture of kerosene oil and water in a separating funnel, it forms separate layers of oil and water. The water can be separated by opening the stop cock. After the water flows out the stop clock can be

closed.

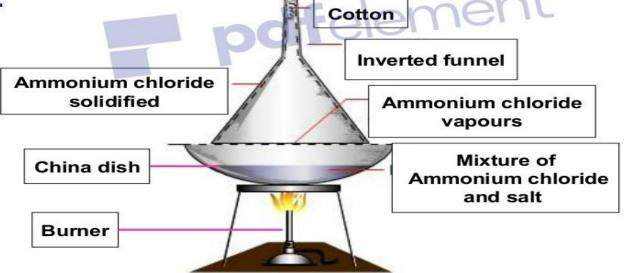


Remote Hutermark Now

iv) Sublimation :-

This method is used to separate a mixture of a sublimable component from a non sublimable component by heating the mixture.

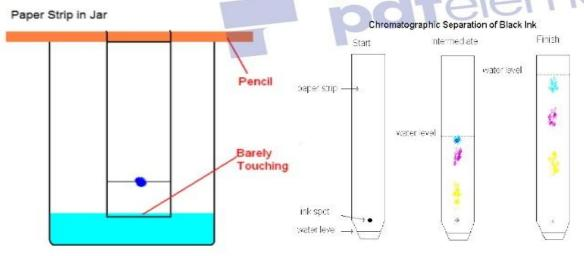
Eg :- If a mixture of ammonium chloride and common salt is heated, the ammonium chloride sublimes and can be cooled and solidified and collected and salt is left behind.




v) <u>Chromatography :-</u>

This method is used for separating coloured components from a liquid by using a filter paper or blotting paper.

Eg :- Put a drop of ink near one end of a strip of filter paper and dip the end of the paper in a test tube containing water. Ink is a mixture of two or more coloured components. The component which is more soluble in water rises faster and get separated.



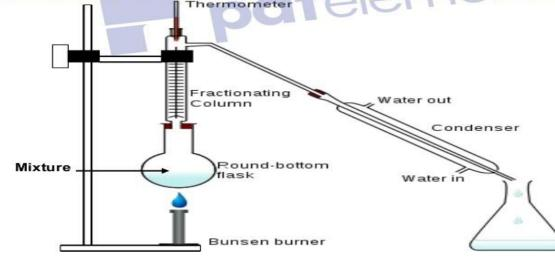


Remove Material Line

Fractional distillation :- is used for separating a mixture of two or more miscible liquids whose difference in boiling points is less than 25K.

The apparatus used for fractional distillation is similar to that used for simple distillation except that a fractionating column is fitted between the distillation flask and condenser. The fractionating column has glass beads which increases the surface for the vapours to cool and condense.

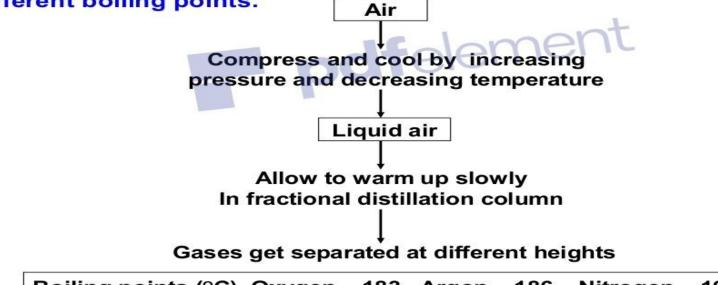
Fractional distillation is used for separating the components of petroleum, separating the different gases from air etc.



11) Separation of components of air :-

Air is a mixture of gases. The components of air can be separated by fractional distillation.

Air is compressed by increasing the pressure and cooled by decreasing the temperature to get liquid air. The liquid air is then allowed to warm up slowly in a fractional distillation column. Then the different components separate at different heights depending on their different boiling points.



Boiling points (°C) Oxygen – 183, Argon – 186, Nitrogen – 196

12) Purification of solids by crystallisation :-

Crystallisation is the process of obtaining a pure solid in the form of crystals from its solution.

Eg :- By crystallisation we can obtain pure copper sulphate from its solution.

Dissolve about 5g of copper sulphate in minimum amount of water. Filter the solution to remove the impurities. Evaporate the solution in a china dish to get a saturated solution. Cover the solution with a filter paper and allow it to cool. Pure copper sulphate crystals are formed.

